
Multiphonics A Primer

Christopher Nichols, D.M.A.


Multiphonics

- Definition
- Clarinet Acoustics
- How to get started

1. Regular fingerings or "Normal"2. Mis-voiced clarion fingerings




3. From fundamental to clarion register with the register key depressed






4. From clarion to fundamental register

5. Fundamental - clarion - dyad



6. Use of special fingerings



Tips

- Often, especially in recent literature, the multiphonic will include a fingering suggestion.
- If not, research it
- Try it if it works, great!
- If it does not work:
 - Access and stabilize each pitch individually using the prescribed fingering
 - Try it again without "accommodating"
 - Experiment with adjusting the shape of your oral cavity and/or the embouchure

Additional Resources

- Caravan, Ronald L. Preliminary Exercises & Etudes in Contemporary Techniques for Clarinet. Ethos Publications, 1979.
- Caravan, Ronald L. *Polychromatic Diversions*. Ethos Publications, 1979.
- Hudson, Andy and Roger Zare. *Elements of Contemporary Clarinet Technique*. Conway Publications, 2021.
- Rehfeldt, Phillip. *New Directions for Clarinet*. University of California Press, 1994.